First Week Survey 2010
N=638

What form of electronic communication do you use *most* often? (Select one.)

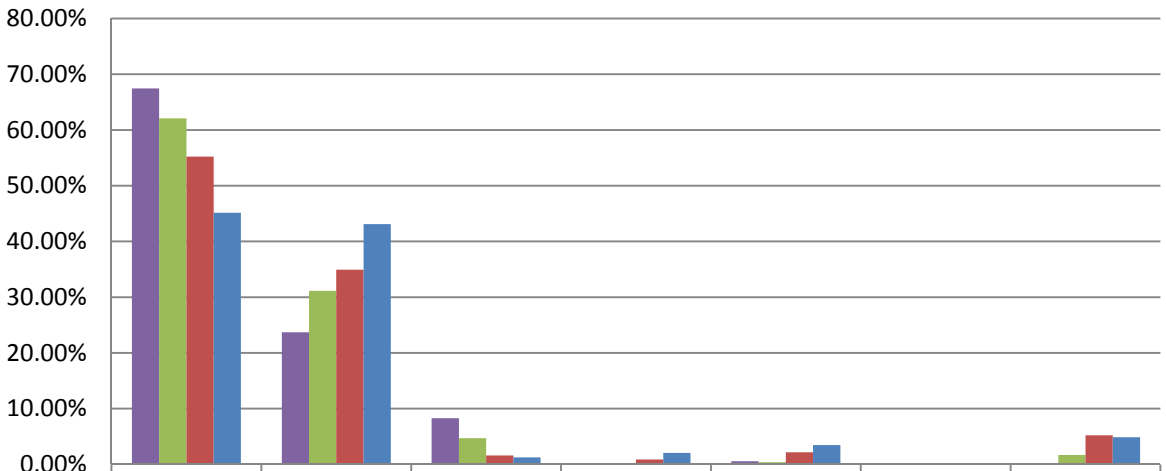

	Email	Text Messaging	Instant Messaging	Blackberry Messaging	Facebook	Twitter	More than 1 answer
2007	67.46%	23.71%	8.27%	0.00%	0.55%	0.00%	0.00%
2008	62.10%	31.14%	4.69%	0.00%	0.38%	0.00%	1.69%
2009	55.22%	34.93%	1.59%	0.87%	2.17%	0.00%	5.22%
2010	45.14%	43.10%	1.25%	2.04%	3.45%	0.16%	4.86%

Which of the following online databases have you used *prior* to law school? (Select all that apply.)

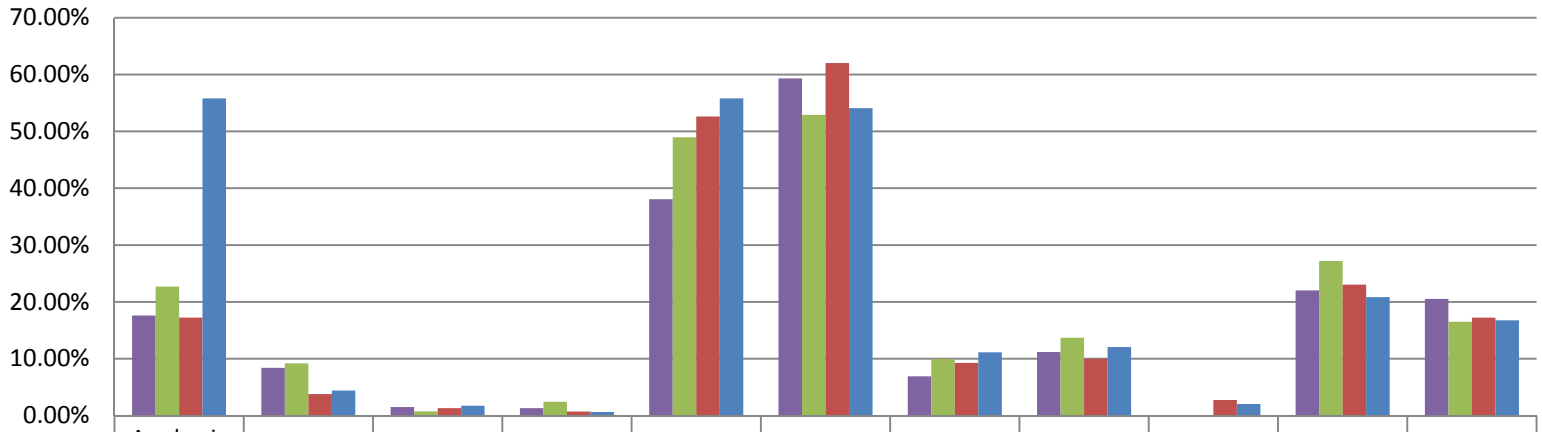

	Academic Search Premier	Factiva	HeinOnline	Ingenta	JSTOR	LexisNexis	Project MUSE	PsychINFO	SSRN	Westlaw	None
2007	17.60%	8.40%	1.49%	1.31%	38.06%	59.33%	6.90%	11.19%	0.00%	22.01%	20.52%
2008	22.70%	9.19%	0.75%	2.44%	48.97%	52.91%	9.94%	13.70%	0.00%	27.20%	16.51%
2009	17.25%	3.77%	1.30%	0.72%	52.61%	62.03%	9.28%	10.00%	2.75%	23.04%	17.25%
2010	55.80%	4.39%	1.72%	0.63%	55.80%	54.08%	11.13%	12.07%	2.04%	20.85%	16.77%

Which social networking site do you use *most* often? (Select one.)

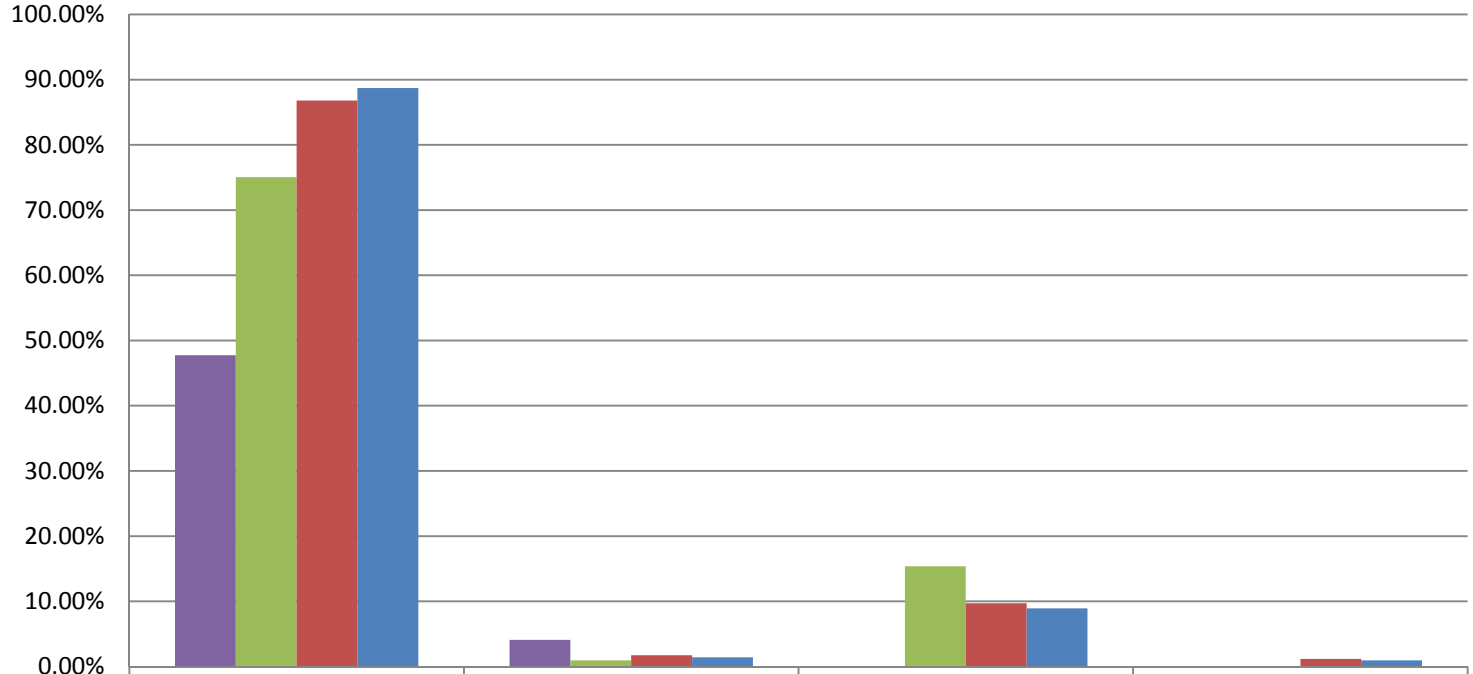

	Facebook	LinkedIn	None	Twitter
2007	47.75%	4.08%	0.00%	0.00%
2008	75.05%	0.94%	15.38%	0.00%
2009	86.81%	1.74%	9.71%	1.16%
2010	88.71%	1.41%	8.93%	0.94%

How often do you log on to and use the social networking site you use most often?

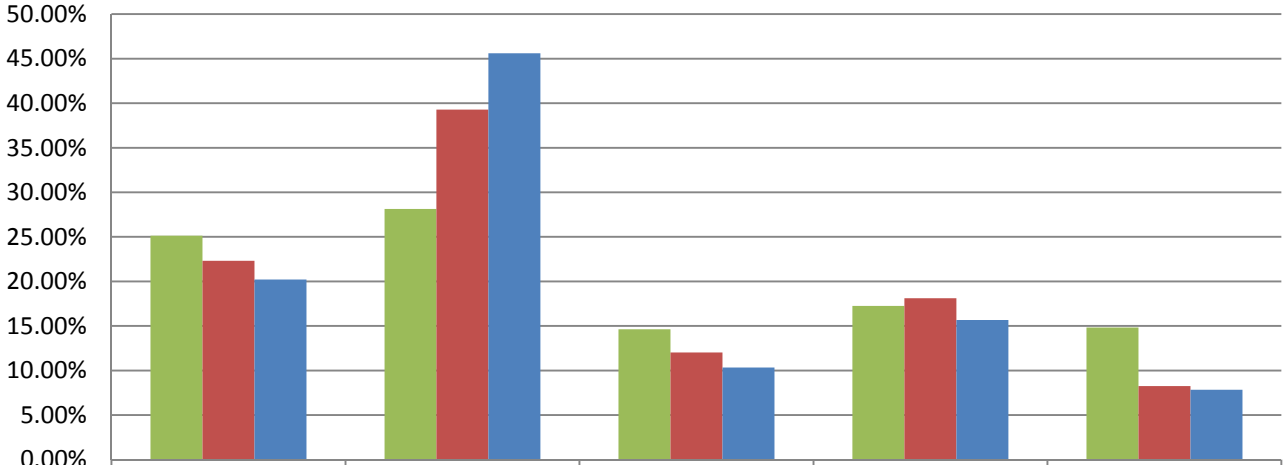

	Once per day	More than Once per day	several times per week	occasionally	I don't subscribe to any social networking sites
2008	25.14%	28.14%	14.63%	17.26%	14.82%
2009	22.32%	39.28%	12.03%	18.12%	8.26%
2010	20.22%	45.61%	10.34%	15.67%	7.84%

Which Instant Messaging client do you use *most* often? (Select one.)

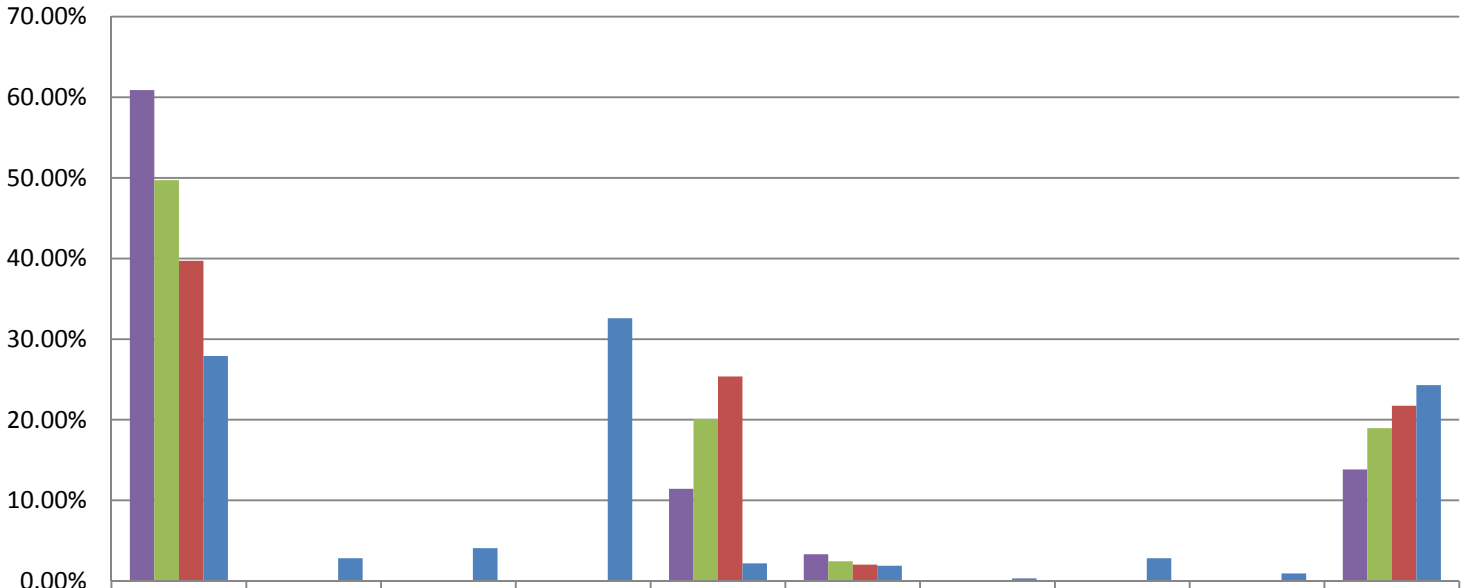

	AIM (AOL)	Blackberry Messenger	Facebook Chat	Google Talk/Google Chat	Windows Live Messenger (formerly MSN)	Yahoo! Messenger	Trillian (all of the above)	Skype	ichat	None
2007	60.89%	0.00%	0.00%	0.00%	11.44%	3.32%	0.00%	0.00%	0.00%	13.84%
2008	49.72%	0.00%	0.00%	0.00%	20.08%	2.44%	0.00%	0.00%	0.00%	18.95%
2009	39.71%	0.00%	0.00%	0.00%	25.36%	2.03%	0.00%	0.00%	0.00%	21.74%
2010	27.90%	2.82%	4.08%	32.60%	2.19%	1.88%	0.31%	2.82%	0.94%	24.29%

Do you subscribe to or read any blogs?

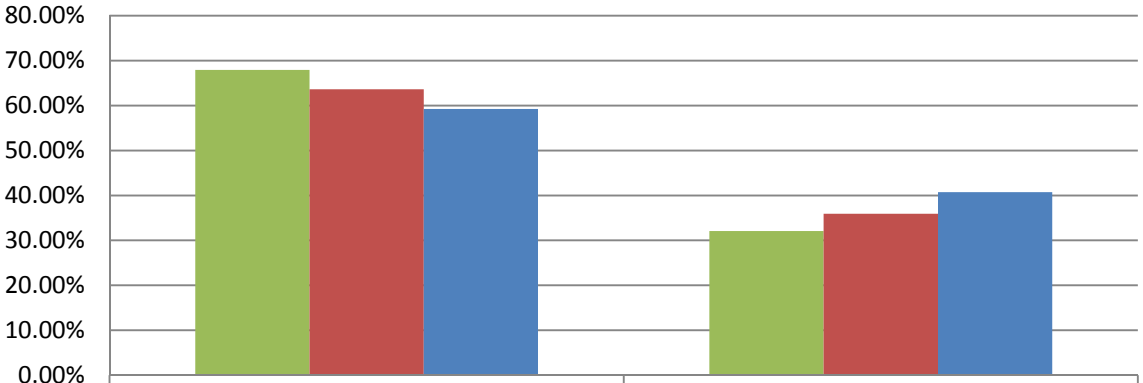

	No	Yes
2008	67.92%	32.08%
2009	63.62%	35.94%
2010	59.25%	40.75%

Do you subscribe to or read any RSS feeds?

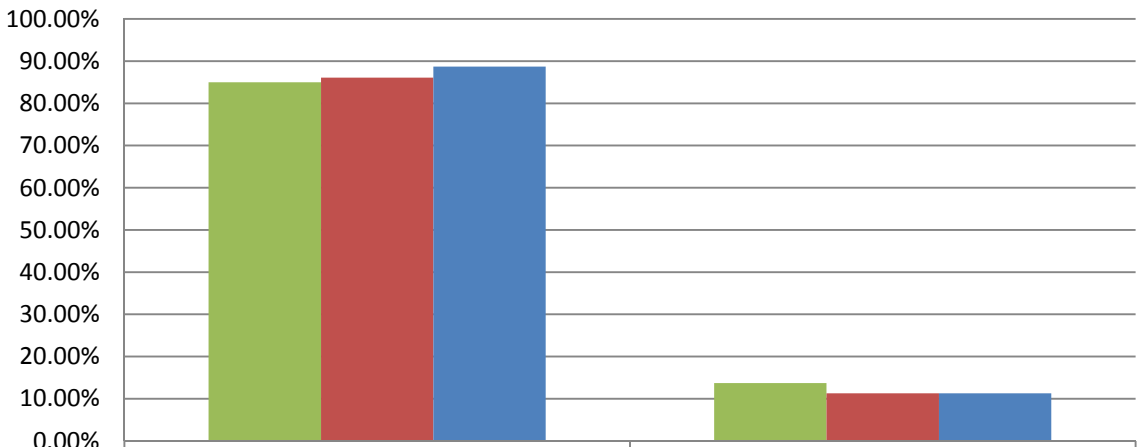

	No	Yes
2008	84.99%	13.70%
2009	86.09%	11.30%
2010	88.71%	11.29%

Computer you use most often?

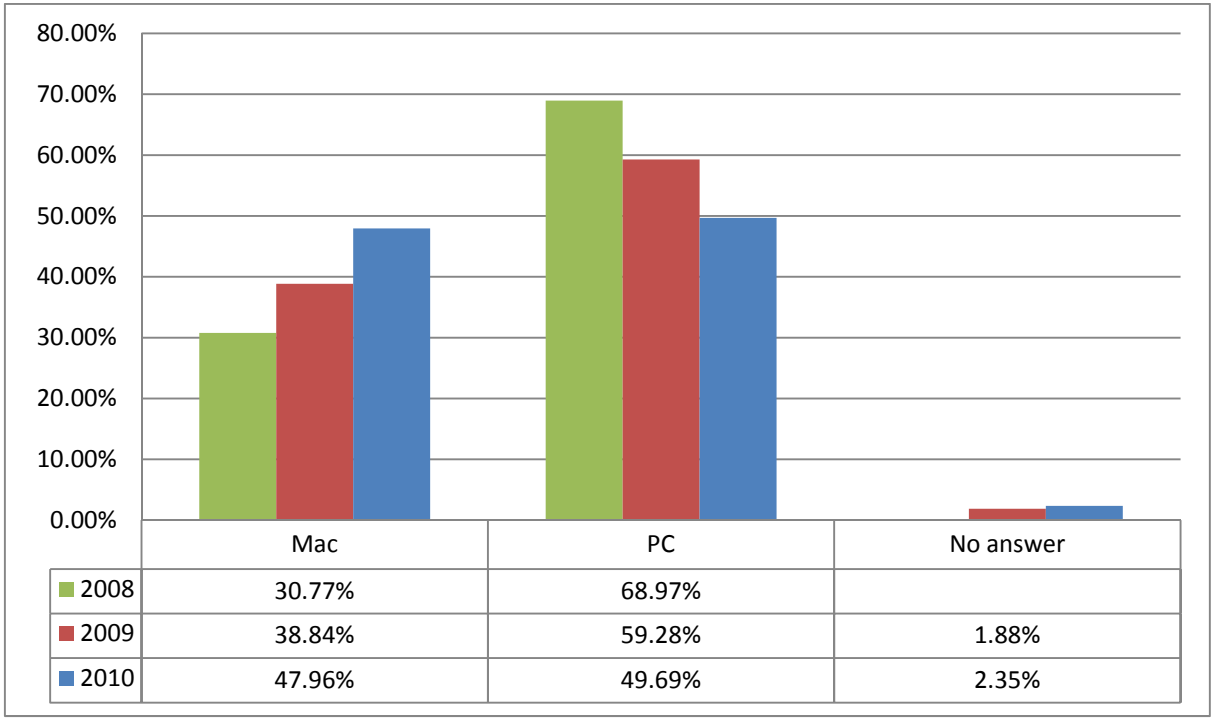

	Mac	PC	No answer
2008	30.77%	68.97%	
2009	38.84%	59.28%	1.88%
2010	47.96%	49.69%	2.35%

If you own a computer, please specify the type

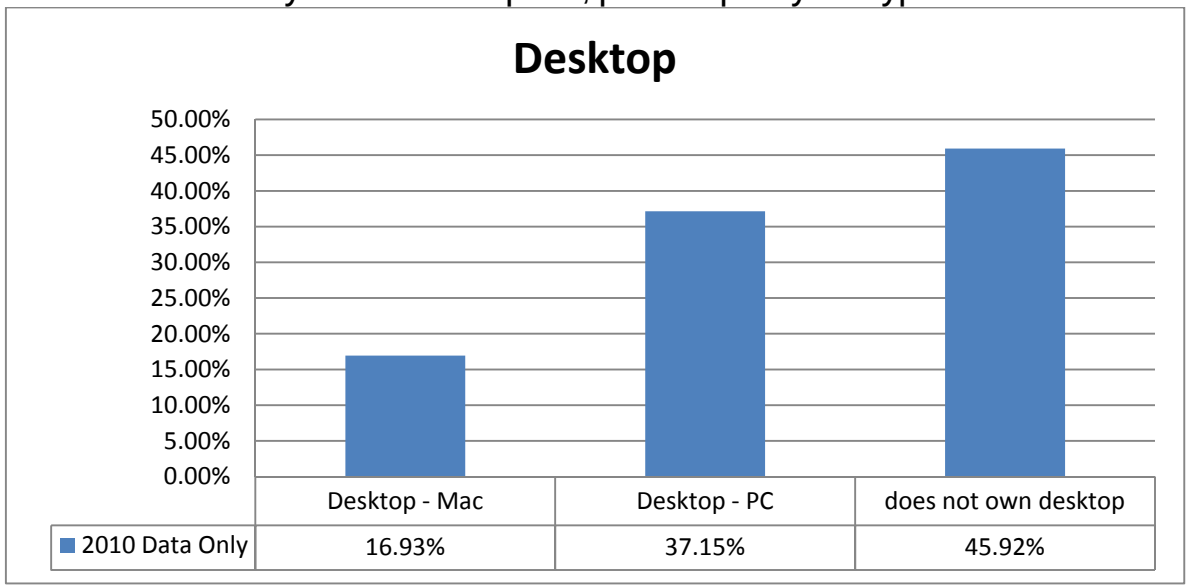

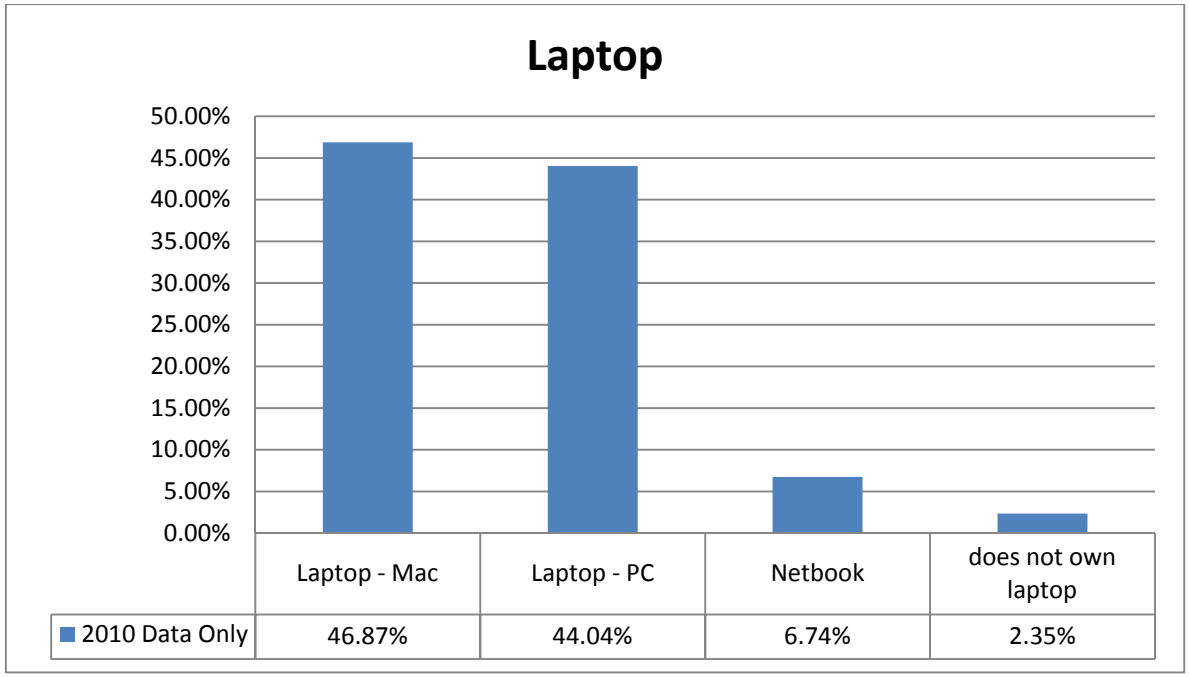

Which, if any, of the following devices do you own? (Select all that apply)

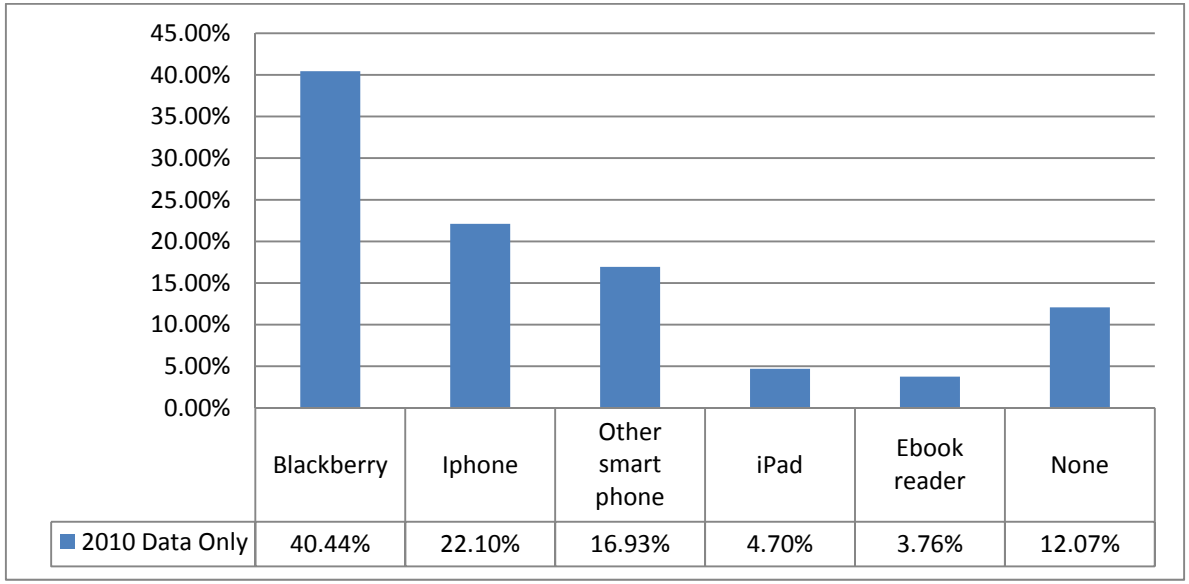

	Blackberry	Iphone	Other smart phone	iPad	Ebook reader	None
2010 Data Only	40.44%	22.10%	16.93%	4.70%	3.76%	12.07%

What web browser do you use most often?

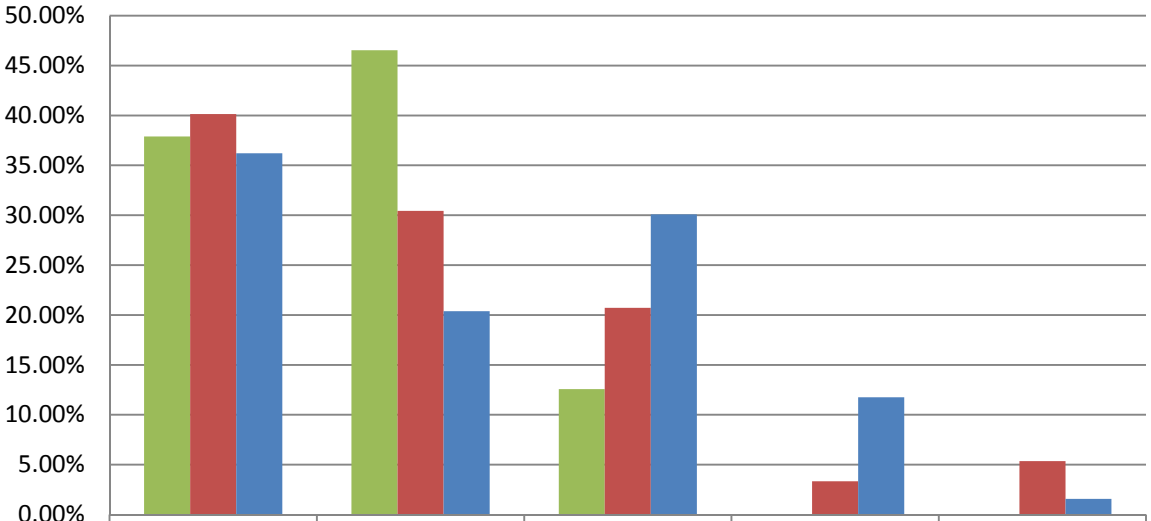

	Firefox	Internet Explorer	Safari	Google Chrome	No answer
2008	37.90%	46.53%	12.57%	0.00%	0.00%
2009	40.14%	30.43%	20.72%	3.33%	5.36%
2010	36.21%	20.38%	30.09%	11.76%	1.57%

Which search engine do you use most often?

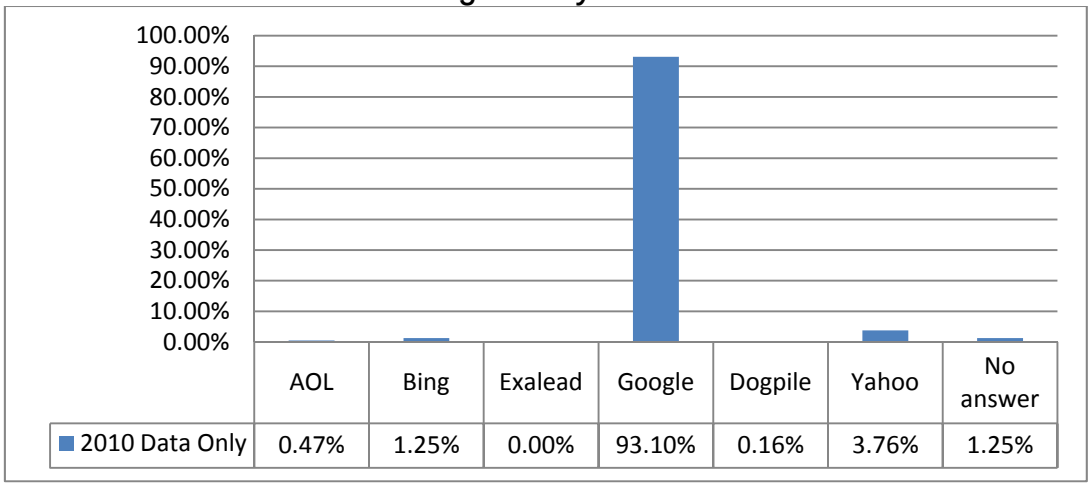

	AOL	Bing	Exalead	Google	Dogpile	Yahoo	No answer
2010 Data Only	0.47%	1.25%	0.00%	93.10%	0.16%	3.76%	1.25%

How often do you use a different search engine to perform an identical search after receiving results (or no results) from an initial search?

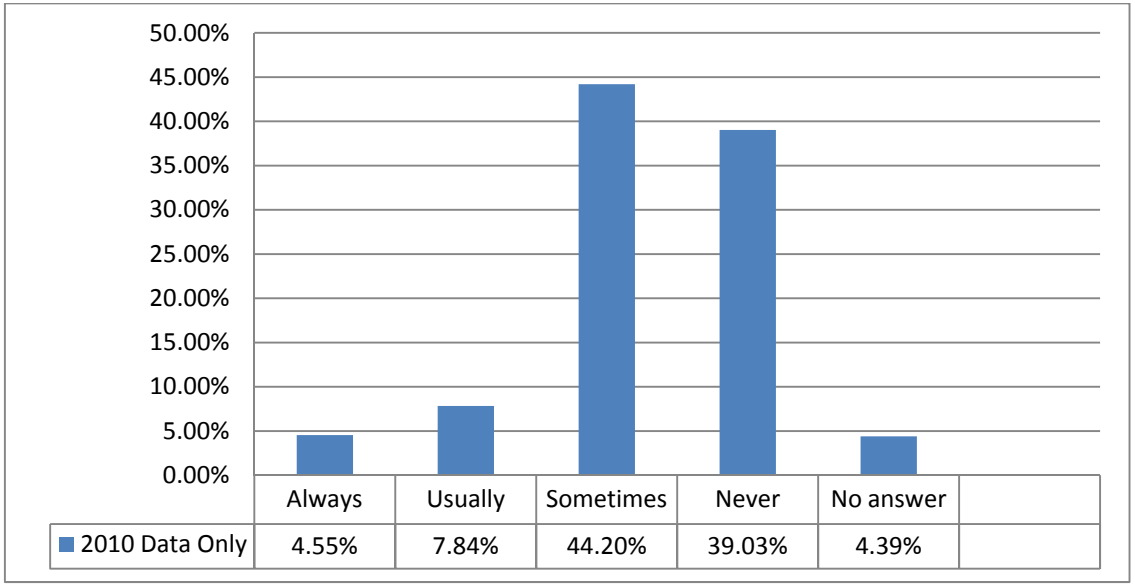

	Always	Usually	Sometimes	Never	No answer	
2010 Data Only	4.55%	7.84%	44.20%	39.03%	4.39%	

Within the past year, have you downloaded or listened to

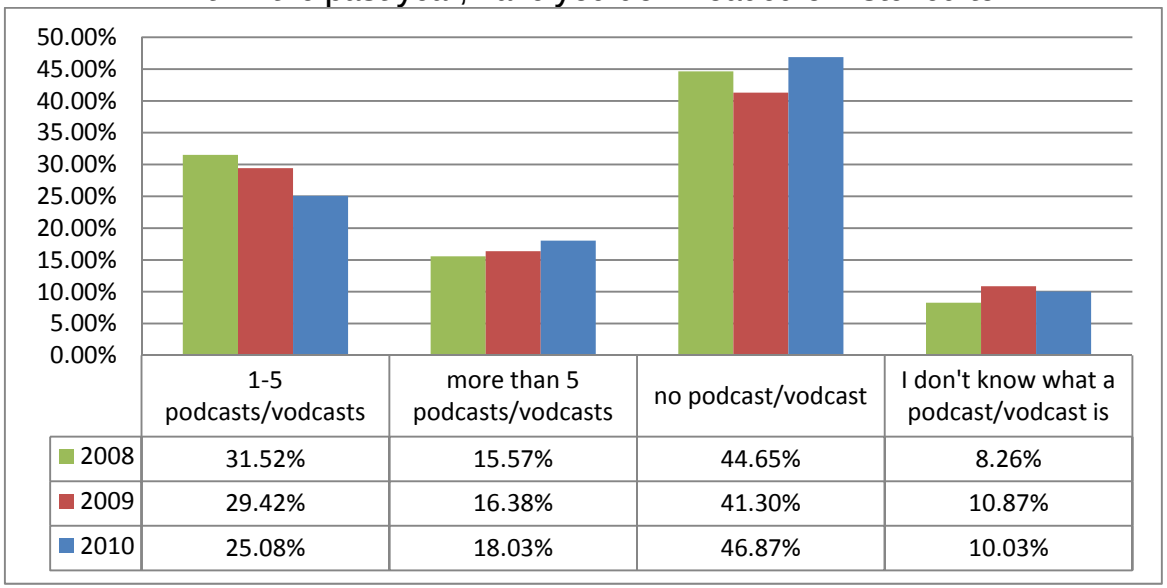

	1-5 podcasts/vodcasts	more than 5 podcasts/vodcasts	no podcast/vodcast	I don't know what a podcast/vodcast is
2008	31.52%	15.57%	44.65%	8.26%
2009	29.42%	16.38%	41.30%	10.87%
2010	25.08%	18.03%	46.87%	10.03%

Have you used your computer (or any other electronic device) to view any e-books?

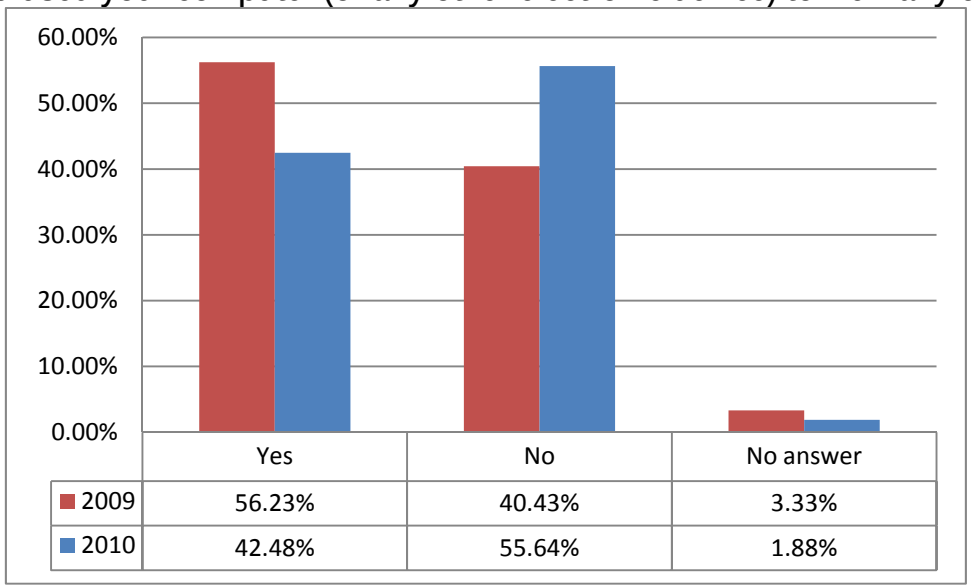

	Yes	No	No answer
2009	56.23%	40.43%	3.33%
2010	42.48%	55.64%	1.88%

What is your favorite pizza topping? (Select ONE)

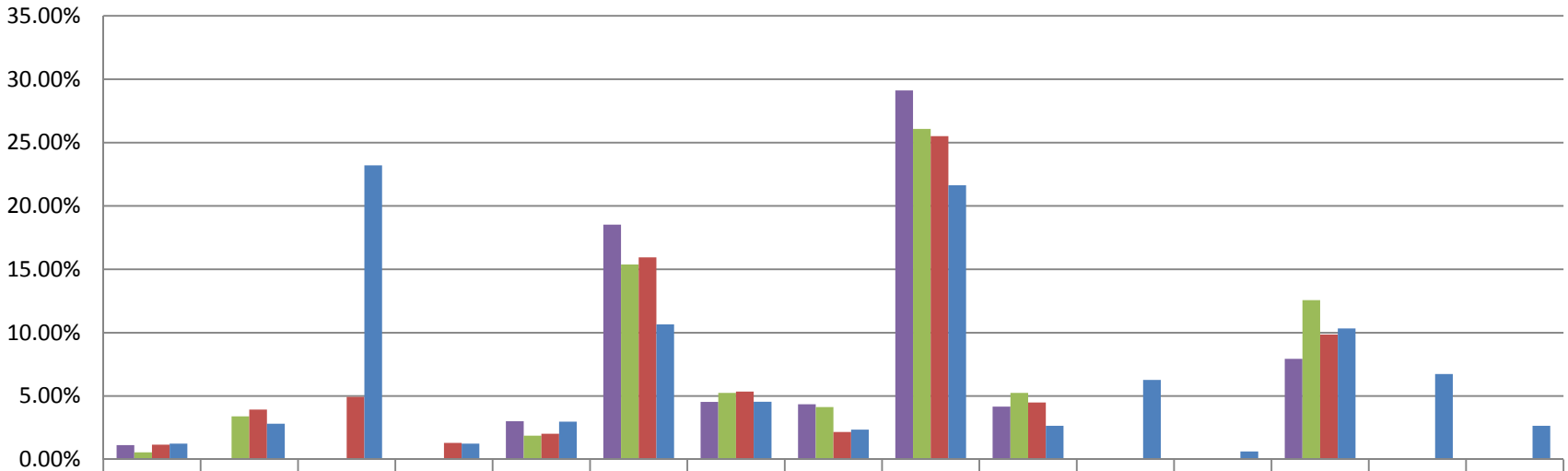

	Anchovies	Broccoli	Cheese	Chicken	Meatballs	Mush rooms	Olives	Onions	Pepperoni	Peppers	Sausage	Spinach	The Works	Other	Does not eat pizza
2007	1.13%	0.00%	0.00%	0.00%	3.02%	18.53%	4.54%	4.35%	29.11%	4.17%	0.00%	0.00%	7.94%	0.00%	0.00%
2008	0.56%	3.40%	0.00%	0.00%	1.88%	15.38%	5.25%	4.13%	26.08%	5.25%	0.00%	0.00%	12.57%	0.00%	0.00%
2009	1.16%	3.94%	4.93%	1.30%	2.03%	15.94%	5.36%	2.17%	25.51%	4.49%	0.00%	0.00%	9.86%	0.00%	0.00%
2010	1.25%	2.82%	23.20%	1.25%	2.98%	10.66%	4.55%	2.35%	21.63%	2.66%	6.27%	0.63%	10.34%	6.74%	2.66%